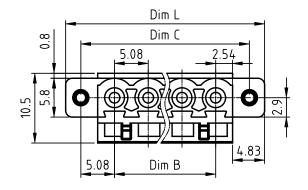
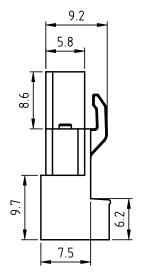
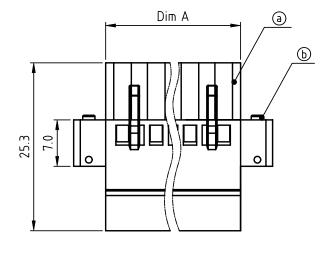
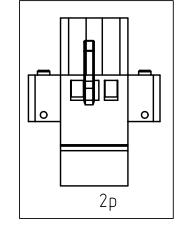
PRODUCT NUMBER	PITCH
Klxx50x300J0G	5.08 mm









Material:

- Item ③ Terminal housing: Thermoplastic (UL94 V-0)
- Item (With flange screw: Steel Zinc plated, M2.5"+/-"

Electrical cULus ● Voltage rating: 300V ● Current rating: 10A

• Wire range: $0.5-1.0 \text{mm}^2/1.5-2.5 \text{mm}^2$

• Withstanding Voltage: 1.6KV

• Corresponding female crimp contacts: AO 5.08 series

N = Number of polesDim $L=(N-1)\times5.08+14.74$ Dim A=Nx5.08Dim B=(N-1)x5.08Dim $C = (N-1) \times 5.08 + 10.16$

Poles	Dim L	Dim A	Dim B	Dim C							
2-6p	±0.20	±0.20	±0.20	±0.20							
7-12p	±0.25	±0.25	±0.25	±0.25							
13-16p	±0.30	±0.30	±0.30	±0.30							
17-24p	±0.40	±0.40	±0.35	±0.40							

PART NO.: KI xx 50 x 3 00J0 G RoHS compliant

Color Black (RAL9005) Solid block No. of poles

03 3 poles

1

2 Red (RAL3001/D) 02 2 poles

Orange(RAL2011/P) 4 Yellow(RAL1018/A)

5 Green(RAL6018/T) 24 24 poles 6 Blue (RAL5015/A)

8 Grey(RAL7035/D) 9 White(RAL1102) C Green(RAL6018/U)

(lead<4%) In copper Allo

	ma	t'l. d		surface /tolerance				се	pro	jecti	ion	product family													
οу								ASME Y14.5 ✓ ASME Y14.5						TERMINAL BLOCK											
•	Itr	ecn	no	dr	dat	е	tolerances unless otherwise specified									title									
								e ear	X.±				MM _		TERMINAL BLOCK PLUGGABLE PLUG.WITH FLANGE.CRIMP CONNECTION										
							angi	es e																	
							X°±	11		X.XX	K±0.1		sca	le		WITH HIGH PROFILE									
				dr	dr EVIN ZHONG 050414						dwg no sheet 1							of 1	size						
							engr	EVIN	ZHO	ONG	050	414	FCj				KIxx50x300J0G								
							chr	HAN	KE F	ENG	050	414				KIXX50X300J0G A4									
						appd SHI JUN			050	414	<i>-</i>			type cus					CUST	STOMER Drawing					
	sheet index		revi	sion	Α																				
			shee	eet	1																				

form: A4mmXLc

В

2

PDS: Rev :A 3 STATUS:Released

Printed: Jul 01, 4014